



# Mission and vision

#### **Mission**

- Educate leaders
- Build healthy communities
- Make discoveries that change the world

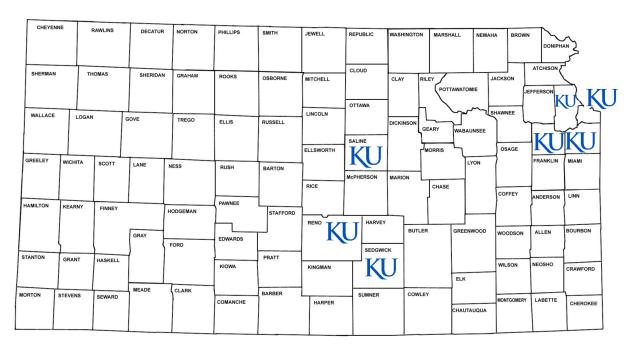
#### **Vision**

- Be a talent magnet for scholars nationwide
- Be an engine of economic growth for Kansas
- Enhance our position as one of America's leading research universities

## Mission and vision

#### Locations

- Lawrence, Edwards, Leavenworth
- KU Medical Center in Kansas City Metro, Wichita, Salina
- Kansas Law Enforcement Training Center in Yoder
- Medical outreach and training sites in all 105 counties







#### KU addresses Kansas' workforce needs

- 7,200 degrees/certificates annually
- 70% of Kansas students stay in the region after graduation
- 35% out-of-state students stay in the region after graduation
- 3,000+ company partnerships on curriculum, research, internships

### **KU** creates startup companies

- 50+ active startup companies
- 100+ university inventions licensed for use by companies



### **KU** creates jobs

- New startups and corporate relocations bring new jobs
- KU Innovation Park (74 companies, 750 jobs, \$50M in payroll)

### **KU brings research dollars into Kansas**

- \$502M in research annually; 4,000 university jobs funded
- \$50M spent with KS vendors in 65 counties annually

### **KU brings private dollars into Kansas**

40% of donors and students from outside Kansas



### KU creates travel and tourism expenditures

- Lawrence and KU are the #1 tourist destination in Kansas
- KU attracts more out-of-state visitors (422,400) each year than the full capacity of eight NASCAR races at the Kansas Speedway
- Economic impact through hotels, dining, retail, sales tax

### KU responds to major/sudden opportunities for the state

- KU Cancer Center NCI initiative (\$2.5B impact since 2007)
- Panasonic (\$4B capital investment, 4,000 jobs)
- Hydrogen Hub and Tech Hub
- Gateway District

## **Gateway District**

- Once-in-a-generation opportunity to transform campus and drive regional economic development.
- Project entails new commercial, residential, parking facilities, as well as a hotel and convention center.





## **Gateway District**

- \$1.4B in new direct spending and \$550M in indirect/induced spending over 20 years through events, conferences, tourism.
- \$418M in new earnings supporting 430 jobs over 20 years.
- \$42M incremental tax increase to city, county and state over 20 years.



# **How KU serves Kansas communities**

#### **KU Medical Center**

- Campuses in KC Metro, Salina, Wichita; sites in 105 counties
- KU Health System locations in KC Metro, Great Bend, Topeka
- Half of all KS doctors graduated from KU
- Nationally designated Cancer Center, Alzheimer's Center
- School of Nursing partnerships with community colleges
- Center for Telemedicine and Telehealth



# How KU serves Kansas communities

#### **Kansas Law Enforcement Training Center**

8,000 police officers trained annually

#### Kansas Fire & Rescue Training Institute

8,200 firefighters and EMS trained annually

#### **Kansas Biological Survey**

105 Kansas counties served with agricultural applications of remote sensing tech

#### **Kansas Geological Survey**

1,400 water wells monitored

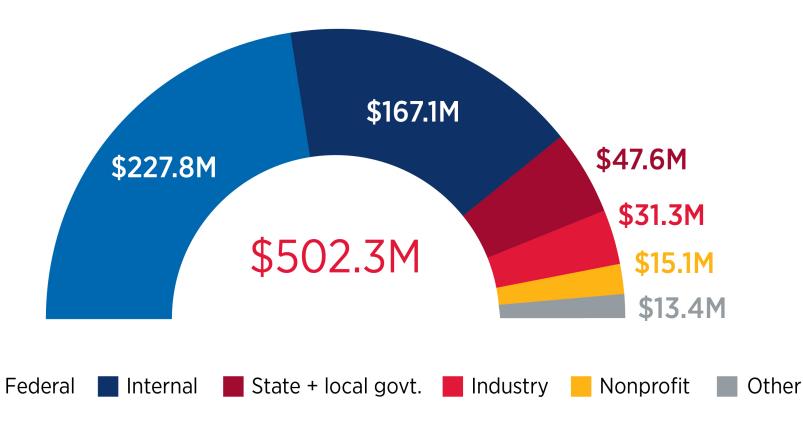
#### **Professional and Continuing Education**

35,000 trained engineers, attorneys, architects, educators, social workers

## KU research

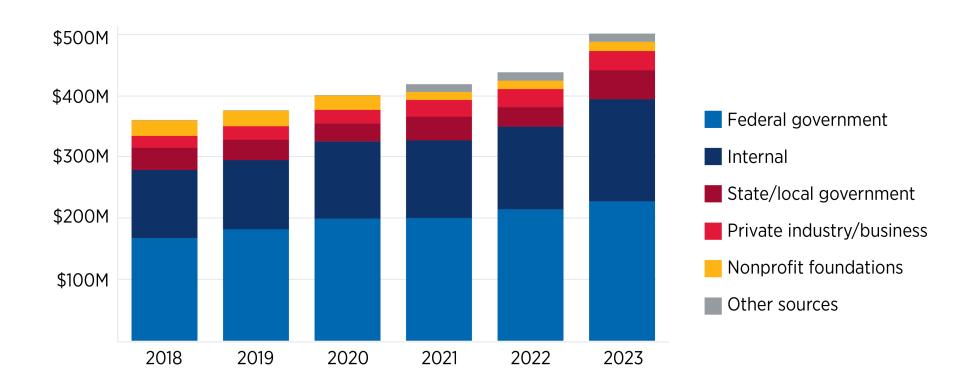
## **Economic impact**

- \$502M in total research expenditures
- This funds 4,000 university jobs to do the research
- \$50M spent in 65 counties annually



# **KU** research

## **Economic impact**



## KU research

### **Human and societal impact**

- Brain health
- Business
- Cancer
- Cybersecurity
- Drug discovery
- Earth, energy and environment
- Kidney disease
- Public administration
- Special education

Kansas Athletics Inc.

#### KAI is self-funded

- Receives no state dollars
- Receives no student fees

#### KAI benefits the university

- Drives recruitment, branding, donor relations
- Provides financial assistance to students

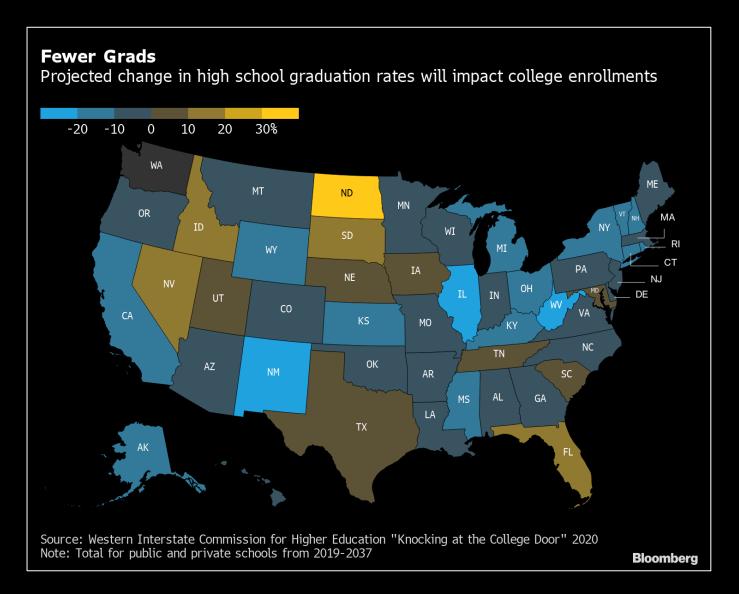
#### KAI benefits the state

- Sustains jobs, drives hotel/restaurant/retail sales
- Brings Big 12 Conference revenue to Kansas



# National enrollment trends

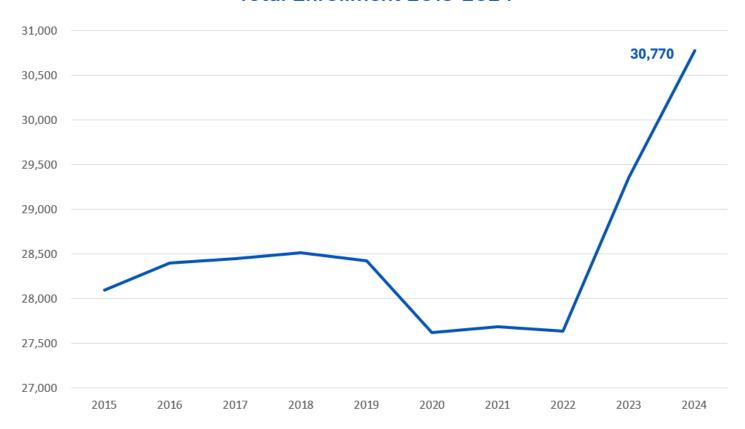
- High school graduation rates continue to fall until 2037
- Midwest and Northeast greatest impact
- Higher ed is feeling the impact
- Enrollment "cliff" in 2026



# **KU enrollment trends**

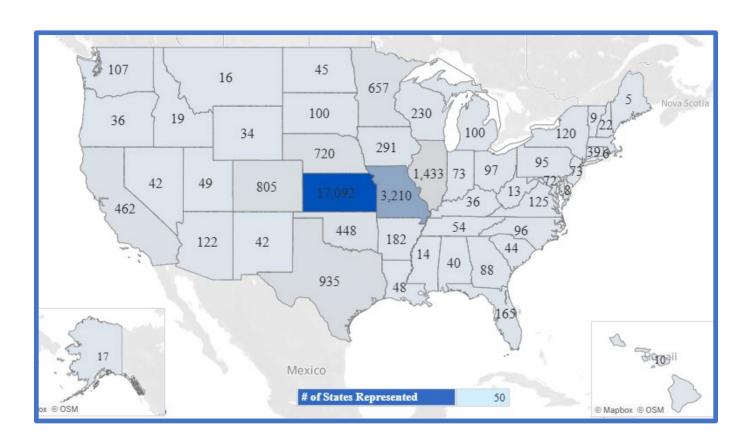
- Overall enrollment is at all-time high
- 2024 freshman class was the largest ever

#### Total Enrollment 2015-2024



## **KU enrollment trends**

- KU has more Kansas students than any other Kansas university.
- KU has more out-of-state students than any other Kansas university.
- KU has more international students than any other Kansas university.
- Takeaway: KU is the state's premier talent magnet.





# Responsible stewardship of public funds

(Note: Inflation has increased 29% since 2017)

## Lawrence campus self-imposed internal cuts:

- \$97M in budget cuts since 2017
- 12.4% reduction in tenure track faculty; 22% other faculty
- 95 underperforming academic programs closed since 2021



# Responsible stewardship of public funds

### Improvements to revenue-generating functions

- Student recruitment and retention
- Donor relations
- Monetization of facilities with rentals, camps, conferences, events
- Corporate partnerships

### Efforts to limit costs, increase efficiencies

- Revised budgeting, procurement, space utilization, technology
- Lawrence Campus Master Planning process



# KU/KBOR asks for the 2025 session

### Primary ask: stable base funding for core operations

Enables KU to stabilize tuition for students, families

### **Additional asks:**

- Expansion of the Kansas Medical Student Loan Program
- Enhancements to IT infrastructure and cybersecurity
- Recruitment/retention of researchers in areas that drive the Kansas economy
- Construction of a new School of Architecture & Design building